
20742: Identity with Windows Server 2016

Course Overview

This instructor-led course teaches IT professionals how to deploy and configure Active Directory Domain Services (AD DS) in a distributed environment, how to implement Group Policy,




how to perform backup and restore, and how to monitor and troubleshoot Active Directory-related issues with Windows Server 2016. Additionally, this course teaches students how to deploy other Active Directory server roles, such as Active Directory Federation Services (AD FS) and Active Directory Certificate Services (AD CS).

What you will learn.

This course will teach you how to:

- Install and configure domain controllers.
- Manage objects in AD





ages 2

DS by using graphical tools and Windows PowerShell.

- Implement AD DS in complex environments.
- Implement and administer Active Directory Rights Management Services (AD RMS).
- Implement AD DS sites, and configure and manage replication.
- Implement and manage
 Group Policy Objects (GPOs).

- Manage user settings by using GPOs.
- Secure AD DS and user accounts.
- Implement and manage a certificate authority (CA) hierarchy with AD CS.
- Deploy and manage certificates.
- Implement and administer AD FS.
- Implement synchronization between AD DS and Azure AD.
- Monitor, troubleshoot, and establish business continuity for AD DS services.

Who is this course for?

This IT professionals who have some AD DS knowledge and experience and who aim to develop knowledge about identity and access technologies in Windows Server 2016. Are advice to take this course. Also, IT professionals who are looking to consolidate their knowledge



about AD DS and related technologies, in addition to IT professionals who want to prepare for the 70-742 exam

This would typically include:


 AD DS administrators who are looking to train in identity and access technologies with Windows Server 2012 or Windows Server 2016.

 System or infrastructure administrators with general AD DS experience and knowledge who are looking to cross-train in core and advanced identity

and access technologies in Windows Server 2012 or Windows Server 2016.

Requirement

Some exposure to and experience with AD DS concepts and





technologies in Windows Server 2012 or Windows Server 2016.

- Experience working with and configuring Windows
 Server 2012 or Windows Server
 2016
- Experience and an understanding of core networking technologies such as IP addressing, name resolution, and Dynamic Host Configuration Protocol (DHCP).
- Experience working with and an understanding of Microsoft Hyper-V and basic server virtualization concepts.
- An awareness of basic security best practices.
- Hands-on working experience with Windows client operating systems such as Windows 7, Windows 8, Windows 8.1, or Windows 10.
- Basic experience with the Windows PowerShell command-line interface.

Module 1: Installing and configuring domain controllers

Lessons

- Overview of AD DS
- Overview of AD DS domain controllers
- Deploying a domain controller

Lab : Deploying and administering AD DS

- Deploying AD DS
- Deploying domain controllers by performing domain controller cloning
- Administering AD DS
 After completing this module,
 students will be able to:
- Describe AD DS and its main components.
- Describe the purpose and roles of domain controllers.
- Describe the considerations for deploying domain controllers.

Module 2: Managing objects in AD DS

Lessons

- Managing user accounts
- Managing groups in AD
- Managing computer objects in AD DS





- Using Windows Power Shell for AD DS administration
- Implementing and managing OUs

Lab: Managing AD DS objects

- Creating and managing groups in AD DS
- Creating and configuring user accounts in AD DS
- Managing computer objects in AD DS

Lab: Administering AD DS

- Delegate administration for OUs
- Creating and modifying
 AD DS objects with Windows
 PowerShell

After completing this module, students will be able to:

- Manage user accounts in AD DS.
- Manage groups in AD DS.
- Manage computer objects in AD DS.
- Use Windows PowerShell for AD DS administration.
- Implement and manage OUs.
- Administer AD DS.

frastructure management

Lessons

- Overview of advanced
 AD DS deployments
- Deploying a distributed
 AD DS environment
- Configuring AD DS trusts

Lab: Domain and trust management in AD DS

- Implementing forest trusts
- Implementing child domains in AD DS

After completing this module, students will be able to:

- Describe the components of an advanced AD DS deployment.
- Deploy a distributed AD
 DS environment.
- Configure AD DS trusts.

Module 4: Implementing and administering AD DS sites and replication

Lessons

- Overview of AD DS replication
- Configuring AD DS sites

Module 3: Advanced AD DS in-



Configuring and monitoring AD DS replication

Lab: Implementing AD DS sites and replication

- Modifying the default site
- Creating additional sites and subnets
- Configuring AD DS replication
- Monitoring and troubleshooting AD DS replication
 After completing this module, students will be able to:
- Describe how AD DS replication works.
- Configure AD DS sites to help optimize authentication and replication traffic.
- Configure and monitor
 AD DS replication.

Module 5: Implementing Group
Policy

Lessons

- Introducing Group Policy
- Implementing and administering GPOs
- Group Policy scope and
 Group Policy processing
- Troubleshooting the ap-

plication of GPOs

Lab: Implementing a Group Policy infrastructure

- Creating and configuring
 GPOs
- Managing GPO scope

Lab: Troubleshooting Group Policy infrastructure

- Verify GPO application
- Troubleshooting GPOs
 After completing this module,
 students will be able to:
- Explain what Group Policy is.
- Implement and administer GPOs.
- Describe Group Policy scope and Group Policy processing.
- Troubleshoot GPO application.

Module 6: Managing user settings with Group Policy

Lessons

- Implementing administrative templates
- Configuring Folder Redirection, software installation,



and scripts

 Configuring Group Policy preferences

Lab: Managing user settings with GPOs

- Using administrative templates to manage user settings
- Implement settings by using Group Policy preferences
- Configuring Folder Redirection
- Planning Group Policy (optional)

After completing this module, students will be able to:

- Implement administrative templates.
- Configure Folder Redirection, software installation, and scripts.
- Configure Group Policy preferences.

Module 7: Securing Active Directory Domain Services

Lessons

Securing domain controllers

- Implementing account security
- Implementing audit authentication
- Configuring managed service accounts

Lab: Securing AD DS

- Implementing security policies for accounts, passwords, and administrative groups
- Deploying and configuring an RODC
- Creating and associating a group MSA

After completing this module, students will be able to:

- Secure domain controllers.
- Implement account security.
- Implement audit authentication.
- Configure managed service accounts (MSAs).

Module 8: Deploying and managing AD CS

Lessons

Deploying CAs



- Administering CAs
- Troubleshooting and maintaining CAs

Lab : Deploying and configuring a two-tier CA hierarchy

- Deploying an offline root
- Deploying an enterprise subordinate CA

After completing this module, students will be able to:

- Deploy CAs.
- Administer CAs.
- Troubleshoot and maintain CAs.

Module 9: Deploying and managing certificates

Lessons

- Deploying and managing certificate templates
- Managing certificate deployment, revocation, and recovery
- Using certificates in a business environment
- Implementing and managing smart cards

Lab: Deploying and using certificates

- Configuring certificate templates
- Enrolling and using certificates
- Configuring and implementing key recovery
 After completing this module, students will be able to:
- Deploy and manage certificate templates.
- Manage certificates deployment, revocation, and recovery.
- Use certificates in a business environment.
- Implement and manage smart cards

Module 10: Implementing and administering AD FS

Lessons

- Overview of AD FS
- AD FS requirements and planning
- Deploying and configuring AD FS
- Web Application Proxy
 Overview

Lab: Implementing AD FS

Configuring AD FS pre-



requisites

- Installing and configuring

 AD FS
- Configuring an internal application for AD
- Configuring AD FS for federated business partners
 After completing this module, students will be able to:
- Describe AD FS.
- Explain how to deploy ADFS.
- Explain how to implement
 AD FS for a single organization.
- Explain how to extend AD
 FS to external clients.
- Implement single signon (SSO) to support online services.

Module 11: Implementing and administering AD RMS

Lessons

- Overview of AD RMS
- Deploying and managing an AD RMS infrastructure
- Configuring AD RMS content protection

Lab: Implementing an AD RMS infrastructure

Installing and configuring

AD RMS

- Configuring AD RMS templates
- Using AD RMS on clients
 After completing this module,
 students will be able to:
- Describe AD RMS.
- Deploy and manage an AD RMS infrastructure.
- Configure AD RMS content protection.

Module 12: Implementing AD DS synchronization with Microsoft Azure AD

Lessons

- Planning and preparing for directory synchronization
- Implementing directory synchronization by using Azure

 AD Connect
- Managing identities with directory synchronization

Lab : Configuring directory synchronization

- Preparing for directory synchronization
- Configuring directory



synchronization

 Managing Active Directory users and groups and monitoring directory synchronization

After completing this module, students will be able to:

- Plan and prepare for directory synchronization.
- Implement directory synchronization by using Microsoft Azure Active Directory Connect (Azure AD Connect).
- Manage identities with directory synchronization.

Module 13: Monitoring, managing, and recovering AD DS

Lessons

- Monitoring AD DS
- Managing the Active Directory database
- Active Directory backup and recovery options for AD DS and other identity and access solutions

Lab: Recovering objects in AD DS

Backing up and restoring
 AD DS

Recovering objects in AD

After completing this module, students will be able to:

- Monitor AD DS.
- Manage the Active Directory database.

Describe the backup and recovery options for AD DS and other identity access solutions.